

0 dBd Omnidirectional Base Station and Marine Antenna for the 2400 MHz Band

DESCRIPTION

- CXL 2400-1LW/... is a 0 dBd, vertically polarized, omnidirectional base station and marine antenna for the 2400 MHz band.
- The carefully designed, broad-banded antenna element is sealed in a high-quality, glass fibre tube with low wind-load, which will ensure performance undisturbed by corrosive environments.
- To substantially reduce noise caused by atmospherical discharges, all metal parts in the antenna are DC-grounded. Consequently, the antenna shows a DC-short across the
- Provided with the sturdy "LW" mast mount a lightweight, multipurpose, epoxy-coated mounting bracket made of non-corrosive aluminium.
- > The accompanying U-bolts and fittings are made of stainless steel.
- > To be mounted on vertical or horizontal mast tubes, 16 to 54 mm in outer diameter.
- > The cable can be led either on the outside or along the inside of the mast tube.
- Large bandwidth with respect to both VSWR and gain.
- Highly suitable for duplex operation with large spacing between the Tx and the Rx frequencies.
- > The antenna element is sealed in a high-quality, conical glass fibre tube.
- The CXL 2400-1LW/... is a vibration-proof, lightweight, slim-line, corrosion resistant, modern style base station and marine antenna.

SPECIFICATIONS

Electrical		
Model	CXL 2400-1LW/	
Frequency	Models within 2300 - 2700 MHz	
Antenna Type	Collinear, broad-band	
Max. Input Power	100 W	
Polarisation	Vertical	
3 dB Beamwidth, E-Plane	70°	
3 dB Beamwidth, H-Plane	Omnidirectional	
Impedance	50 Ω	
Gain	0 dBd (2.2 dBi)	
VSWR	< 1.5:1	
HCM Code(s)	HCM000ND00, 035DE00	

Mechanical		
Connection(s)	N(f)	
Materials	Shroud : Polyurethane-coated glass fibre Mounting bracket : Seawater resistant aluminium, epoxy-coated Clamps : Stainless steel	
Colour	White (RAL 9003)	
Wind Area	0.012 sq. m / 0.13 sq. ft	
Wind Load	12 N (160 km/h)	
Dia. At Top End	23 mm / 0.91 in.	
Dia. At Bottom End	23 mm / 0.91 in.	
Height	Approx. 370 mm / 14.57 in.	
Weight	Approx. 0.55 kg / 1.21 lb.	
Mounting	On 16 - 54 mm / 0.63 - 2.13 in. dia. mast tube	



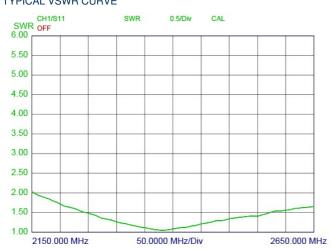
Environmental	
Operating Temperature Range	-30 °C to +70 °C
Survival Wind Speed	200 km/h
Ingress Protection	IP66

ORDERING

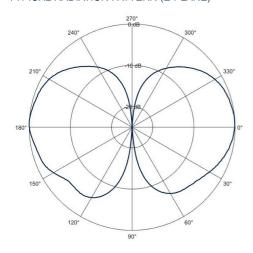
Model	Product No.	Frequency
CXL 2400-1LW/I	100000863	2300 - 2500 MHz
CXL 2400-1LW/m	100000864	2400 - 2600 MHz
CXL 2400-1LW/h	100000865	2500 - 2700 MHz



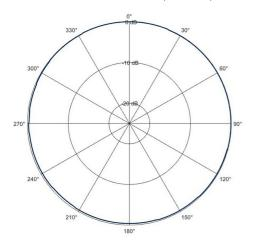
TYPICAL VSWR CURVE



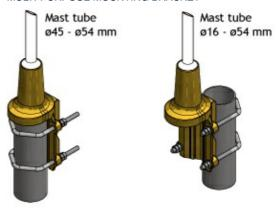
TYPICAL RADIATION PATTERN (E-PLANE)

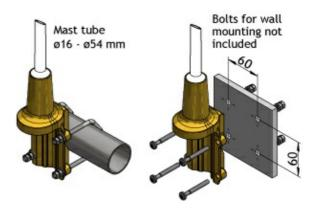


TYPICAL RADIATION PATTERN (H-PLANE)



MULTI-PURPOSE MOUNTING BRACKET





PLEASE NOTE

The antenna is delivered with a DC-connection between the antenna element and the mounting bracket.