## CXL 2-3C/...

# Sturdy 3 dBd Gain Base Station Antenna for the 160 MHz Band

### DESCRIPTION

- CXL 2-3C/... is a sturdy, 3 dBd, vertically polarized, omnidirectional base station antenna, which covers the 160 MHz band in 4 models.
- The antenna is provided with our "C" mast bracket, which is a universal, epoxy-coated mounting bracket made of non-corrosive aluminium. The accompanying U-bolts and fittings are made of stainless steel.
- The antenna can be mounted on 27 to 65 mm dia. mast tubes and it is possible to lead the cable either along the inside or on the outside of the mast tube.
- The phasing of the radiating elements is carefully adjusted to yield maximum gain in the horizontal plane, with the level of the sidelobes reduced to a minimum. Special emphasis has been laid on obtaining a large bandwidth both in relation to SWR and gain.
- The broad-banded antenna element is completely enclosed in a glass fibre shroud, which will ensure performance undisturbed by corrosive environments.
- To substantially reduce noise caused by atmospherical discharges, all metal parts in the antenna are DC-grounded. Consequently, the antenna shows a DC-short across the coaxial cable.
- This antenna is constructed to ensure long dependable service in all climates



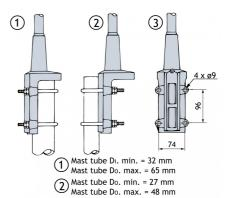
### ORDERING DESIGNATIONS

TYPE	PRODUCT NO.	FREQUENCY
CXL 2-3C/s	100000096	137 - 150 MHz
CXL 2-3C/I	100000097	144 - 157 MHz
CXL 2-3C/m	100000098	153 - 166 MHz
CXL 2-3C/h	100000095	162 - 175 MHz

### **SPECIFICATIONS**

E. E. C. E. C.		
ELECTRICAL		
MODEL	CXL 2-3C/	
ANTENNA TYPE	Collinear, broad-banded	
FREQUENCY	137 - 175 MHz covered by 4 models. See model survey	
IMPEDANCE	Nom. 50 Ω	
RADIATION	Omnidirectional	
POLARIZATION	Vertical	
GAIN	5 dBi 3 dBd	
HALF POWER BEAMWIDTH	30°	
BANDWIDTH	13 MHz	
SWR	≤ 1.5	
MAX. POWER	400 W	
ANTISTATIC PROTECTION	All metal parts DC-grounded (connector shows a DC-short)	
MECHANICAL		
CONNECTOR	N-female	
WIND SURFACE	0.143 m <sup>2</sup>	
WIND LOAD	181 N @ 160 km/h	
COLOUR	Marine white	
MATERIALS	Radome: Polyurethane-coated glass fibre Mounting bracket: Seawater resistant aluminium, epoxy-coated	
TOTAL HEIGHT	Approx. 2.95 m (Dep. on frequency)	
WEIGHT	Approx. 4.2 kg	
MOUNTING	On 27 - 65 mm dia. mast tube	

### MULTI-PURPOSE MOUNTING BRACKET

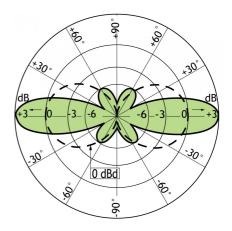




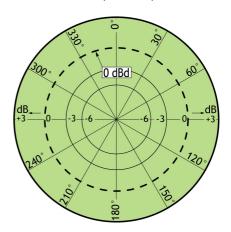
### TYPICAL GAIN AND SWR CURVES

# SWR Gain dBd 6.0 4.0 2.5 2.0 4.0 2.0 0.0 /s:137 139 141 143 145 147 149 151 /l:144 146 148 150 152 154 156 158 /m:153 155 157 159 161 163 165 167 /h:162 164 166 168 170 172 174 176 f[MHz]

### TYPICAL RADIATION PATTERN (E-PLANE)



TYPICAL RADIATION PATTERN (H-PLANE)





PROCOM A/S reserve the right to amend specifications without prior notice.

04/12/13

